MSU Senior Survey

1. 1. Graduation Date

Month

	Мау	August	December	Response Count
Please select the month and year that you plan to graduate:	50.0% (5)	10.0% (1)	40.0% (4)	10


Year

	2012	2013	2014	2015	2016	2017	2018	2019	2020	Response Count
Please select the month and year that you plan to graduate:	0.0%	0.0%	0.0%	0.0%	40.0% (4)	60.0%	0.0%	0.0% (0)	0.0%	10
							ans	wered q	uestion	10

skipped question 0

2. 2. Gender

Response Count	Response Percent		
8	80.0%		Female
2	20.0%		Male
10	nswered question	an	
0	skipped question	•	

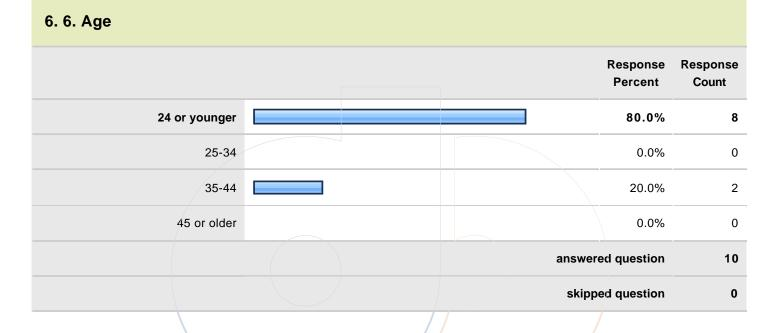


5. 5. What is your residency classification at MSU?

	Response Percent	Response Count
In-state	90.0%	9
Out-of-state	0.0%	0
International	10.0%	1
	answered question	10
	skipped question	0

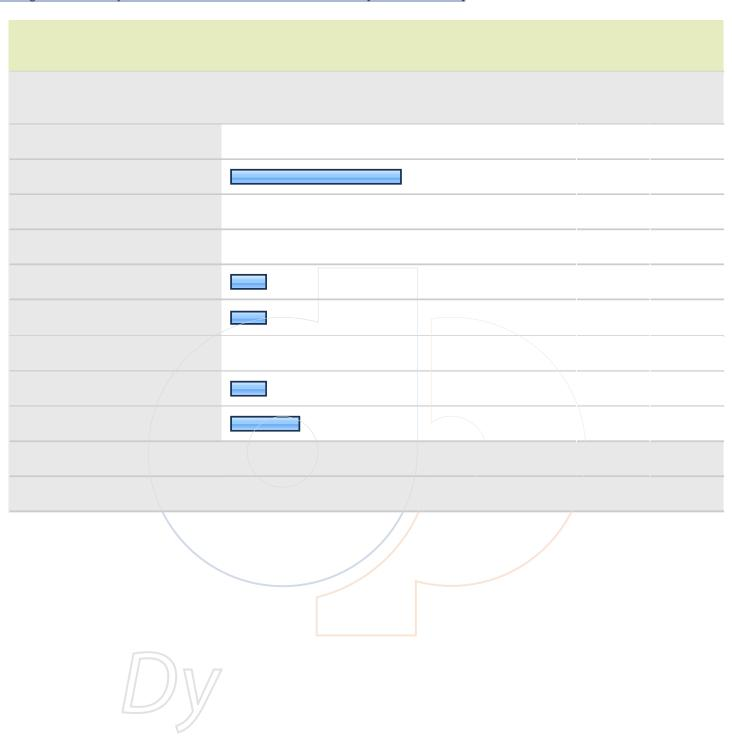


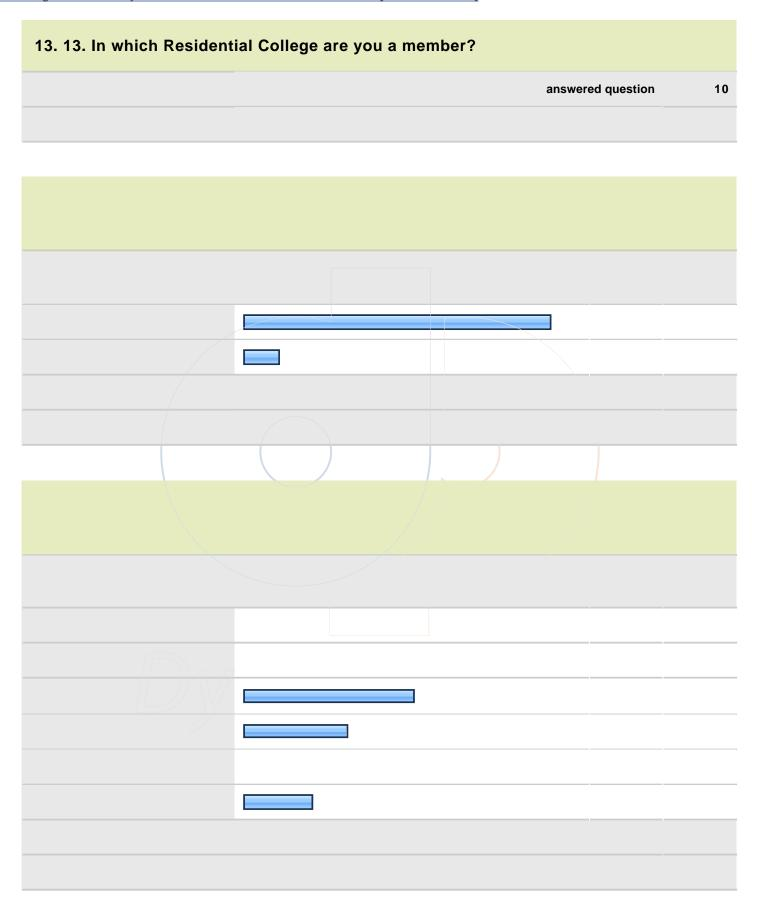
5. 5. What is your residency classification at MSU? answered question 10 skipped question 0

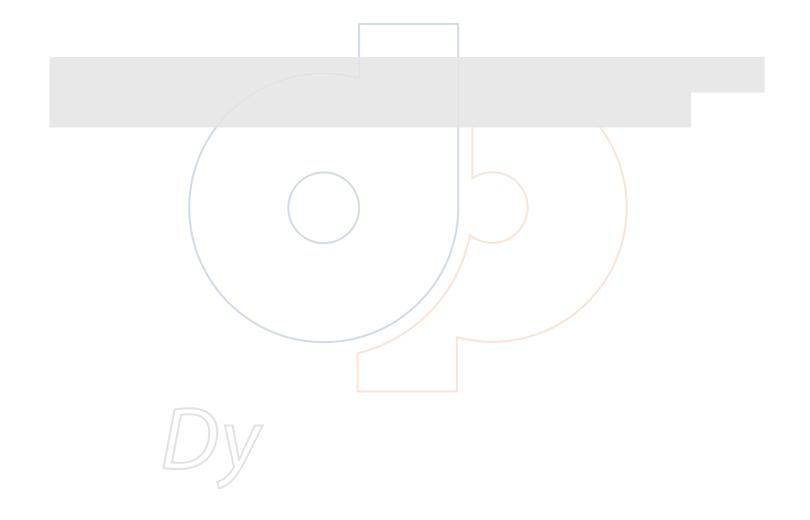


7. 7. Has either of your parents received a bachelor's degree?					
	Response Percent	Response Count			
Yes	88.9%	8			
No	11.1%	1			
	answered question	9			
	skipped question	1			

Response Percent
answered question
skipped question







17. 17. Please identify the program/major in which you are earning a degree. If you have a double major, check both of your majors. (Note: Liberal Arts and Integrated Studies Students, check Liberal Arts or Integrated Studies. Do not check your field of study as a major.)

	Response Percent	Response Count
Accounting	0.0%	0
Advertising	0.0%	0
Agricultural Science & Technology (associate's)	0.0%	0
Agricultural Science (bachelor's)	0.0%	0
Animal Technology/Animal-Equine	0.0%	0
Animal Technology/Vet Tech, Pre-Vet	0.0%	0
Applied Physics	0.0%	0
Art	100.0%	10
Athletic Training	0.0%	0
Biology	0.0%	0
Business Administration (associate's)	0.0%	0
Business Administration (bachelor's)	0.0%	0
Career & Technical Education (associate's)	0.0%	0
Career & Technical Education (bachelor's)	0.0%	0
Chemistry	0.0%	0
Civil Engineering Technology (associate's)	0.0%	0
	answered question	10
	skipped question	0

17. 17. Please identify the program/major in which you are earning a degree. If you have a double major, check both of your majors. (Note: Liberal Arts and Integrated Studies Students, check Liberal Arts or Integrated Studies. Do not check your field of study as a major.)

Civil Engineering Technology (bachelor's)	0.	.0% 0
Communication Disorders	0.	0% 0
Community Health	0.	.0% 0
Computer Information Systems	0.	.0% 0
Computer Science	0.	.0% 0
Creative Writing (BFA)	0.	.0% 0
Criminal Justice	0.	.0% 0
Economics	0.	.0% 0
Electromechanical Engineering Technology	0.	.0% 0
Elementary School Education	0.	.0% 0
Engineering Graphics & Design	0.	.0% 0
Engineering Physics	0.	0% 0
English	0.	.0% 0
English Education (TESOL)	0.	.0% 0
Exercise Science	0.	.0% 0
Finance	0.	.0% 0
French	0.	0% 0
General Studies (associate's)	0.	0% 0
Geosciences	0.	0% 0
German	0.	.0% 0
	answered quest	ion 10
	skipped quest	ion 0

Graphic Communications Media	0.0%	0
Health & Physical Education	0.0%	0
Health Information Administration	0.0%	0
History	0.0%	0
Industrial Technology (associate's)	0.0%	0
Integrated Studies (BIS)	0.0%	0
Interdisciplinary Early Childhood Education	0.0%	0
Interior Design	0.0%	0
International Business	0.0%	0
International Studies	0.0%	0
Japanese	0.0%	0
Journalism	0.0%	0
Learning & Behavior Disorders	0.0%	0
Liberal Arts	0.0%	0
Logistics & Supply Chain Management	0.0%	0
Management	0.0%	0
Manufacturing Technology	0.0%	0
Marketing	0.0%	0
Mathematics	0.0%	0
	answered question	10
	skipped question	0

17. 17. Please identify the program/major in which you are earning a degree. If you have a double major, check both of your majors. (Note: Liberal Arts and Integrated Studies Students, check Liberal Arts or Integrated Studies. Do not check your field of study as a major.)

Middle School Education	0.0%	0
Music	0.0%	0
Music Business	0.0%	0
Nonprofit Leadership Studies	0.0%	0
Nursing	0.0%	0
Nursing/RN to BSN	0.0%	0
Nutrition, Dietetics, & Food Mgmt	0.0%	0
Occupational Safety and Health	0.0%	0
Organizational Communication	0.0%	0
Philosophy	0.0%	0
Physics	0.0%	0
Political Science	0.0%	0
Psychology	0.0%	0
Public Administration	0.0%	0
Public Relations	0.0%	0
Recreation & Leisure Services	0.0%	0
Social Work	0.0%	0
Sociology	0.0%	0
Spanish	0.0%	0
Telecommunications Systems Mgmt	0.0%	0
	answered question	10
	skipped question	0

Television Production	0.0%	0
Theatre	0.0%	0
Wildlife & Conservation Biology	0.0%	0
	answered question	10
	skipped question	0

18. 20. What is the highest degree you eventually hope to receive?


		Response Percent	Response Count
Associate		0.0%	0
Baccalaureate		50.0%	5
Graduate		30.0%	3
Professional		20.0%	2
	answ	ered question	10
	skiţ	ped question	0

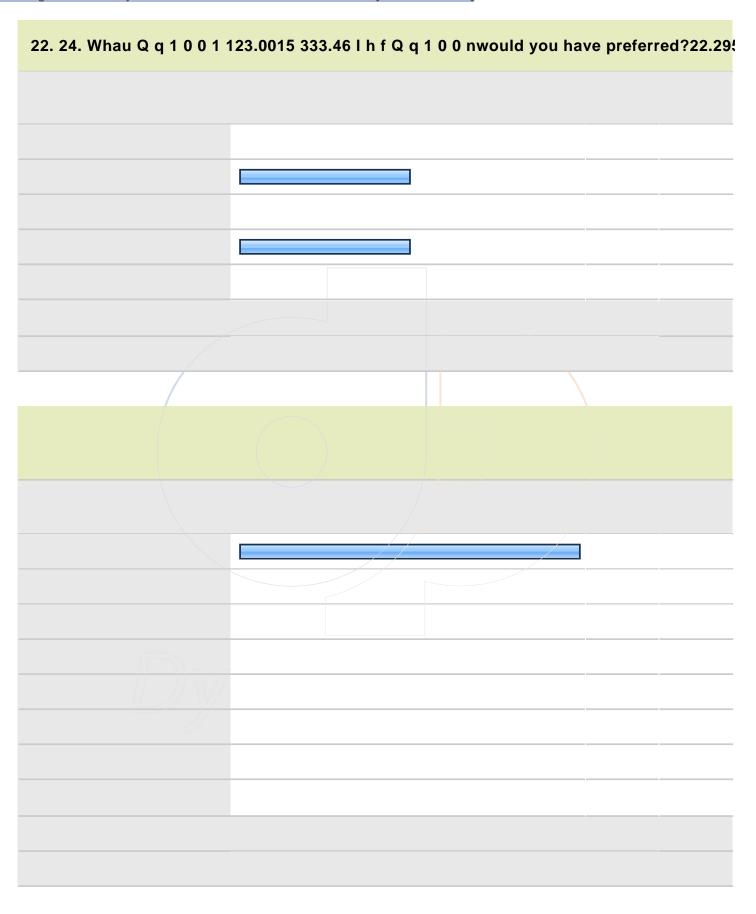
19	21	Which	hest	describes	vour	situation?
ıJ.	∠ 1 .	VVIIICII	near	describes	your	Situation:

	Response Percent	Response Count
Did not change major/area	50.0%	5
Did not initially declare major/area	10.0%	1
Changed major/area	40.0%	4
	answered question	10
	skipped question	0









24. 26. Did you take any o	online courses while at Murray	/ State?
----------------------------	--------------------------------	----------

	Response Percent	Response Count
Yes	50.0%	5
No	50.0%	5
	answered question	10
	skipped question	0

25. 27. Did it take you an extra semester or more to complete degree requirements at Murray State?

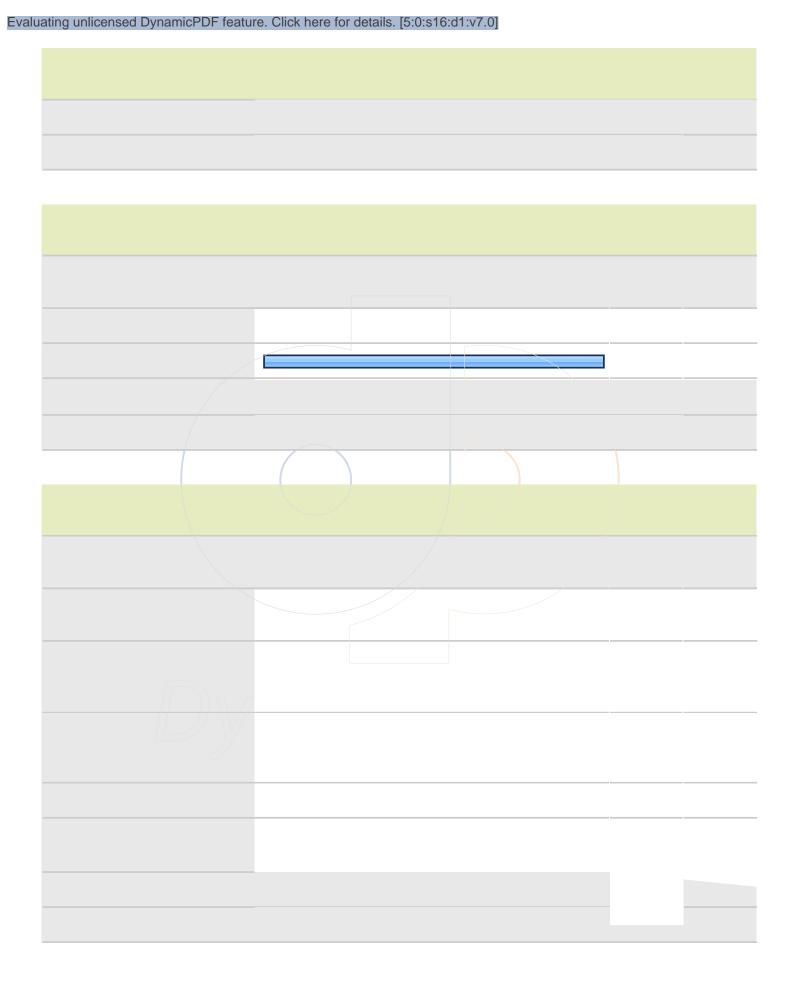
		Response Percent	Response Count
Yes		60.0%	6
No		40.0%	4
	answer	ed question	10
	skipp	ed question	0



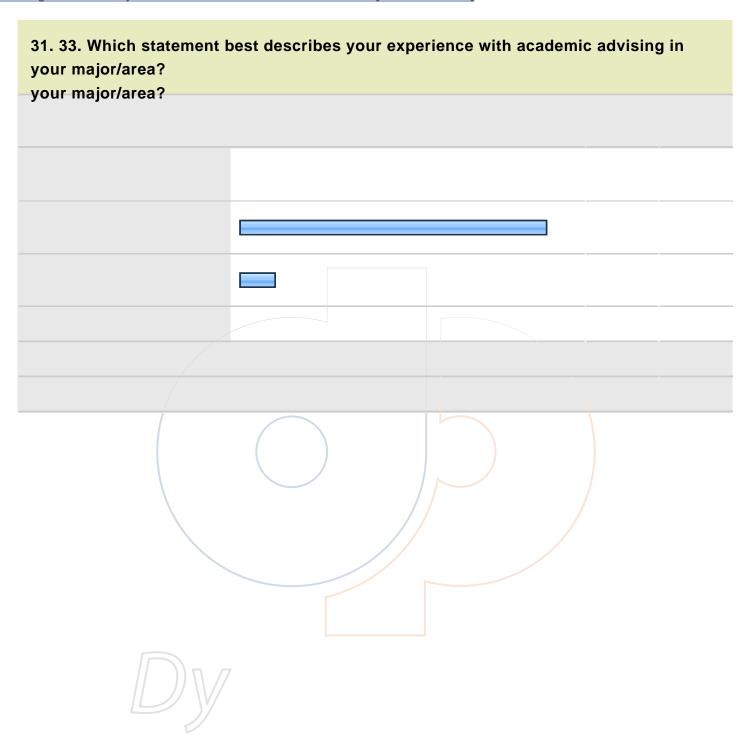
26. 28. Why did it take you an extra semester or more?


	Response Percent	Response Count
Work obligation limited my enrollment.	16.7%	1
Family obligations limited my enrollment.	16.7%	1
Tuition and other costs of attendance limited my enrollment.	0.0%	0
A decision to change majors added to my requirements.	33.3%	2
A required course or courses were not offered.	0.0%	0
Credits were lost transferring to Murray State.	0.0%	0
Other (please specify)	50.0%	3
	answered question	6
	skipped question	4














32. Questions 34-48 For each of these items, indicate the extent to which you were satisfied.


				skipped	I question	0
				answered	I question	10
48. Computer, individual and group work spaces available within University Libraries (Waterfield, Pogue and Overby)	70.0% (7)	30.0% (3)	0.0% (0)	0.0% (0)	3.70	10
47. Access to on-hand or electronic library resources	80.0% (8)	20.0% (2)	0.0% (0)	0.0% (0)	3.80	10
46 Effectiveness of library personnel in meeting your information needs	60.0% (6)	30.0% (3)	10.0% (1)	0.0% (0)	3.50	10

33. Questions 49-55 University Studies is designed to offer you a broad base of skills and knowledge and to prepare you for upper division study. Please indicate how effective University Studies at Murray State was in helping you achieve these goals.

	Very effective	Effective	Ineffective	Very ineffective	Rating Average	Rating Count
49. Writing skills	33.3% (3)	55.6% (5)	11.1% (1)	0.0% (0)	3.22	9
50. Speaking skills	33.3% (3)	66.7% (6)	0.0% (0)	0.0% (0)	3.33	9
51. Critical thinking skills	55.6% (5)	44.4% (4)	0.0% (0)	0.0% (0)	3.56	9
52. Technology skills/computer skills	33.3% (3)	44.4% (4)	22.2% (2)	0.0% (0)	3.11	9
53. General knowledge in the liberal arts and sciences	33.3% (3)	66.7% (6)	0.0% (0)	0.0% (0)	3.33	9
54. International perspectives	11.1% (1)	88.9% (8)	0.0% (0)	0.0% (0)	3.11	9
55. Stimulation of interest in areas outside your chosen field of study	44.4% (4)	55.6% (5)	0.0% (0)	0.0% (0)	3.44	9
				answere	ed question	9
				skippe	ed question	1

34. Questions 56-89For each of these services, activities or programs that you used, please indicate the extent to which you were satisfied that they met your needs. For those that you did not use, mark the "Did Not Use" option.

	Very	Satisfied	Dissatisfied	Very	Did Not	Rating	Rating
	satisfied			dissatisfied	Use	Average	Count
56. African-American/Multicultural Student Services	0.0% (0)	11.1% (1)	0.0% (0)	0.0% (0)	88.9% (8)	3.00	9
57. Blackboard/Canvas	0.0% (0)	100.0% (9)	0.0% (0)	0.0% (0)	0.0%	3.00	9
58. Career Services Office	11.1%	33.3% (3)	11.1% (1)	0.0% (0)	44.4% (4)	3.00	9
59. Cultural programming and activities	0.0% (0)	44.4% (4)	0.0% (0)	0.0% (0)	55.6% (5)	3.00	9
60. Degree audit (MAP report)	33.3% (3)	55.6% (5)	0.0% (0)	0.0% (0)	11.1% (1)	3.38	9
61. Financial Aid Office customer service	11.1% (1)	55.6% (5)	11.1% (1)	0.0% (0)	22.2%	3.00	9
62. Dining Services	11.1% (1)	77.8% (7)	0.0% (0)	11.1% (1)	0.0%	2.89	9
63. Graduation Office	0.0% (0)	77.8% (7)	11.1% (1)	0.0% (0)	11.1% (1)	2.88	9
64. Greek life and activities							
				·	answere	d question	9
					skippe	d question	1



34. Questions 56-89For each of these services, activities or programs that you used, please indicate the extent to which you were satisfied that they met your needs. For those that you did not use, mark the "Did Not Use" option.

82. Student Disability Services (SDS)	22.2%	0.0% (0)	0.0% (0)	0.0% (0)	77.8%	4.00	9
83. Transcript requests	11.1% (1)	44.4% (4)	0.0% (0)	0.0% (0)	44.4%	3.20	9
84. Student Support Services (SSS)	11.1% (1)	11.1% (1)	0.0% (0)	0.0% (0)	77.8% (7)	3.50	9
85. Transfer Center	11.1% (1)	0.0% (0)	0.0% (0)	0.0% (0)	88.9% (8)	4.00	9
86. University Counseling Services	44.4% (4)	0.0% (0)	0.0% (0)	0.0% (0)	55.6% (5)	4.00	9
87. Veteran Services	11.1% (1)	11.1% (1)	0.0% (0)	0.0% (0)	77.8% (7)	3.50	9
88. Wellness Center	11.1% (1)	77.8% (7)	11.1% (1)	0.0% (0)	0.0%	3.00	9
89. Women's Center	11.1% (1)	22.2% (2)	0.0% (0)	0.0% (0)	66.7% (6)	3.33	9
					answered o	question	9
					skipped (question	1



	Response Percent	Respon Count
Did not participate	22.2%	
	answered question	
	skipped question	

35. 90. To what extent did you participate in Residential College activities? answered question 9 skipped question 1

36. 91. Which phrase best describes your opinion of Residential Colleges?

		Response Percent	Response Count
Not familiar with Residential Colleges		33.3%	3
Very positive		22.2%	2
Positive		44.4%	4
Negative		0.0%	0
Very negative		0.0%	0
	answer	ed question	9
	skipp	ed question	1

37. 92. When you graduate how many times will you have studied abroad during your university career?


	Response Percent	Response Count
None	55.6%	5
One	44.4%	4
Two	0.0%	0
Three or more	0.0%	0
	answered question	9
	skipped question	1

38. Questions 93-102 The University has formulated ten desired "Characteristics of the Murray State University Graduate." Please indicate how effective your MSU experience was in enhancing your abilities in each area.

	Very effective	Effective	Ineffective	Very ineffective	Rating Average	Rating Count
93. Engage in mature, independent and creative thought and express that thought effectively in oral and written communication;	66.7% (6)	33.3% (3)	0.0% (0)	0.0% (0)	3.67	9
94. Understand and apply the critical and scientific methodologies that academic disciplines employ to discover knowledge and ascertain its validity;	33.3% (3)	66.7% (6)	0.0% (0)	0.0% (0)	3.33	9
95. Apply sound standards of information gathering, analysis and evaluation to reach logical decisions;	55.6% (5)	44.4% (4)	0.0% (0)	0.0% (0)	3.56	9
96. Understand the roles and applications of science and technology in the solution of the problems of a changing world;	33.3% (3)	66.7% (6)	0.0% (0)	0.0% (0)	3.33	9
97. Demonstrate a critical understanding of the world's historical, literary, philosophical and artistic traditions;	66.7% (6)	33.3% (3)	0.0% (0)	0.0% (0)	3.67	9
98. Understand the dynamics of cultural diversity, of competing economic and political systems, and of complex moral and ethical issues;	44.4% (4)	55.6% (5)	0.0% (0)	0.0% (0)	3.44	9
99. Understand the nature of and engage in ethical behavior and responsible citizenship;	66.7% (6)	33.3% (3)	0.0% (0)	0.0% (0)	3.67	9
				answere	ed question	g
				skinne	ed question	1

38. Questions 93-102 The University has formulated ten desired "Characteristics of the Murray State University Graduate." Please indicate how effective your MSU experience was in enhancing your abilities in each area.

				skinnos	l question	1
				answered	question	9
102. Value intellectual pursuit and continuous learning in a changing world.	77.8% (7)	22.2% (2)	0.0% (0)	0.0% (0)	3.78	9
101. Demonstrate mastery of a chosen field of study;	66.7% (6)	33.3% (3)	0.0% (0)	0.0% (0)	3.67	9
100. Understand the importance of the behaviors necessary to maintain a healthy lifestyle;	66.7% (6)	22.2% (2)	11.1% (1)	0.0% (0)	3.56	9





39. 103. What do you expect to do after you graduate?					
		Response			
	answe	ered question 9			
	skip	ped question 1			




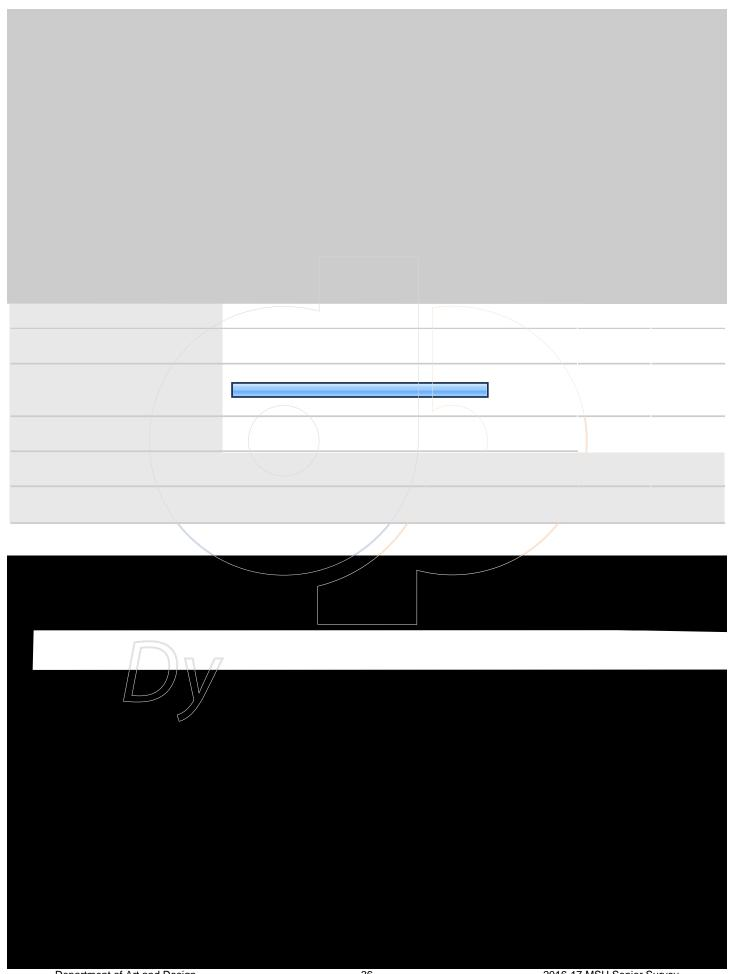
39. 103. What do you expect to do after you graduate?	
answered question	9
skipped question	1


40. 104. If you are already employed, how closely related is your job to your field of study?

		Response Percent	Response Count
Extremely close		25.0%	2
Somewhat close		0.0%	0
Somewhat different		12.5%	1
Extremely different		12.5%	1
I cannot determine		12.5%	1
Does not apply		37.5%	3
	answer	ed question	8
	skipp	ed question	2











		answered	Response Percent	Response Count
Accounting Accounting				
7.000diffing				
			/	
		answere	ed question	0
		akinne	ed question	10

Career & Technical Education (associate's)			0.0%	
Career & Technical Education (bachelor's)			0.0%	
Criminal Justice			0.0%	
Elementary School Education			0.0%	
Health & Physical Education			0.0%	
nterdisciplinary Early Childhood Education			0.0%	
Learning & Behavior Disorders			0.0%	
Middle School Education			0.0%	





Integrated Studies (BIS)	0.0%	0
General Studies (associate's)	0.0%	0
	answered question	0
	skipped question	10

